NUTX Leader in Targeted Protein Modulation

The Evolving Chemical Space of Bifunctional Degraders Targeting the CNS NX-5948 Case Study for Beyond-Rule-of-Five (bRo5) Drugs

Wylie Palmer Executive Director, Medicinal Chemistry

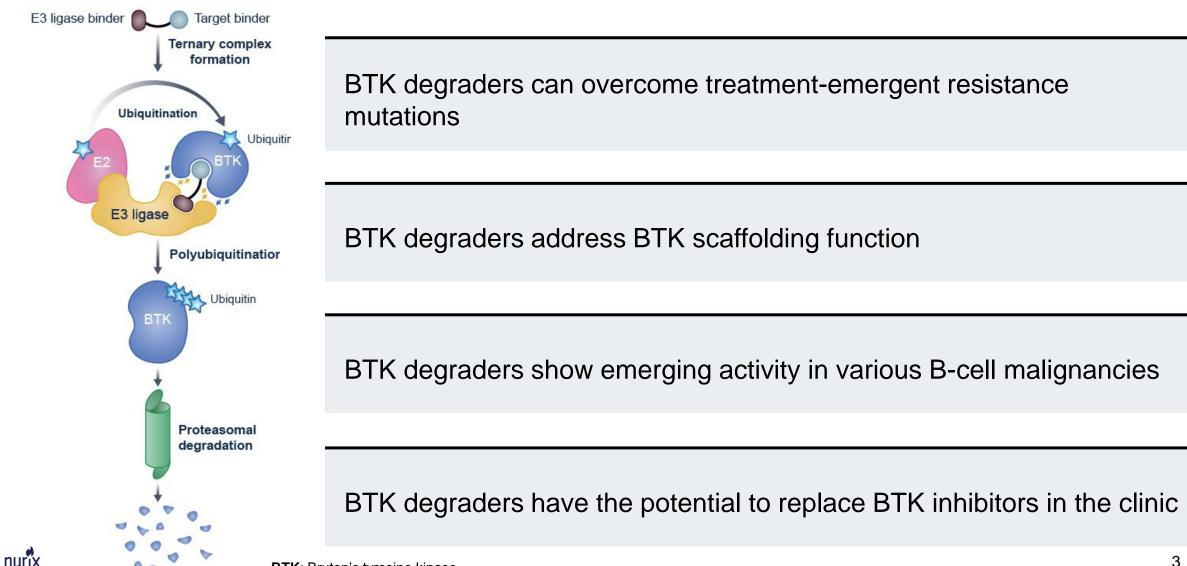
Discovery on Target October 1st, 2024

Important notice and disclaimers

This presentation contains statements that relate to future events and expectations and as such constitute forward-looking statements within the meaning of the Private Securities Litigation Reform Act of 1995. When or if used in this presentation, the words "anticipate," "believe," "could," "estimate," "expect," "intend," "may," "outlook," "plan," "predict," "should," "will," and similar expressions and their variants, as they relate to Nurix Therapeutics, Inc. ("Nurix", the "Company," "we," "us" or "our"), may identify forward-looking statements. All statements that reflect Nurix's expectations, assumptions or projections about the future, other than statements of historical fact, are forward-looking statements, including, without limitation, statements regarding our future financial or business plans; our future performance, prospects and strategies; future conditions, trends, and other financial and business matters; our current and prospective drug candidates; the planned timing and conduct of the clinical trial programs for our drug candidates; the planned timing for the provision of clinical updates and initial findings from our clinical studies; the potential benefits of our collaborations, including potential milestone and sales-related payments; the potential advantages of our DELigase M platform and drug candidates; the extent to which our scientific approach, our DELigase M platform, targeted protein modulation, and Degrader-Antibody Conjugates may potentially address a broad range of diseases; the extent animal model data predicts human efficacy; and the timing and success of the development and commercialization of our current and anticipated drug candidates. Forward-looking statements reflect Nurix's current beliefs, expectations, and assumptions. Although Nurix believes the expectations and assumptions reflected in such forward-looking statements are reasonable, Nurix can give no assurance that they will prove to be correct. Forward-looking statements are not guarantees of future performance and are subject to risks, uncertainties and changes in circumstances that are difficult to predict, which could cause Nurix's actual activities and results to differ materially from those expressed in any forward-looking statement. Such risks and uncertainties include, but are not limited to: (i) risks and uncertainties related to Nurix's ability to advance its drug candidates, obtain regulatory approval of and ultimately commercialize its drug candidates; (ii) the timing and results of clinical trials; (iii) Nurix's ability to fund development activities and achieve development goals; (iv) risks and uncertainties relating to the timing and receipt of payments from Nurix's collaboration partners, including milestone payments and royalties on future potential product sales; (v) the impact of macroeconomic events and conditions, including increasing financial market volatility and uncertainty, inflation, increasing interest rates, instability in the global banking system, uncertainty with respect to the federal budget and debt ceiling, the impact of war, military or regional conflicts, and global health pandemics, on Nurix's clinical trials and operations; (vi) Nurix's ability to protect intellectual property and (vii) other risks and uncertainties described under the heading "Risk Factors" in Nurix's Quarterly Report on Form 10-Q for the fiscal quarter ended May 31, 2024, and other SEC filings. Accordingly, readers are cautioned not to place undue reliance on these forward-looking statements. The statements in this presentation speak only as of the date of this presentation, even if subsequently made available by Nurix on its website or otherwise. Nurix disclaims any intention or obligation to update publicly any forward-looking statements, whether in response to new information, future events, or otherwise, except as required by applicable law.

Certain information contained in this presentation relates to or is based on studies, publications, surveys and other data obtained from third-party sources and the Company's own internal estimates and research. While the Company believes these third-party sources to be reliable as of the date of this presentation, it has not independently verified, and makes no representation as to the adequacy, fairness, accuracy or completeness of, any information obtained from third-party sources. In addition, all of the market data included in this presentation involves a number of assumptions and limitations, and there can be no guarantee as to the accuracy or reliability of such assumptions. Finally, while we believe our own internal estimates and research are reliable, such estimates and research have not been verified by any independent source

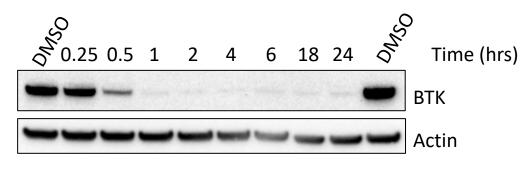
Why Do We Need BTK Degraders?



BTK Degrader NX-5948 for the Treatment of B cell Malignancies Optimized for Cellular Potency and Oral Bioavailability

> N=3 independent donors 4 hour treatment SEM error bars are smaller than symbols

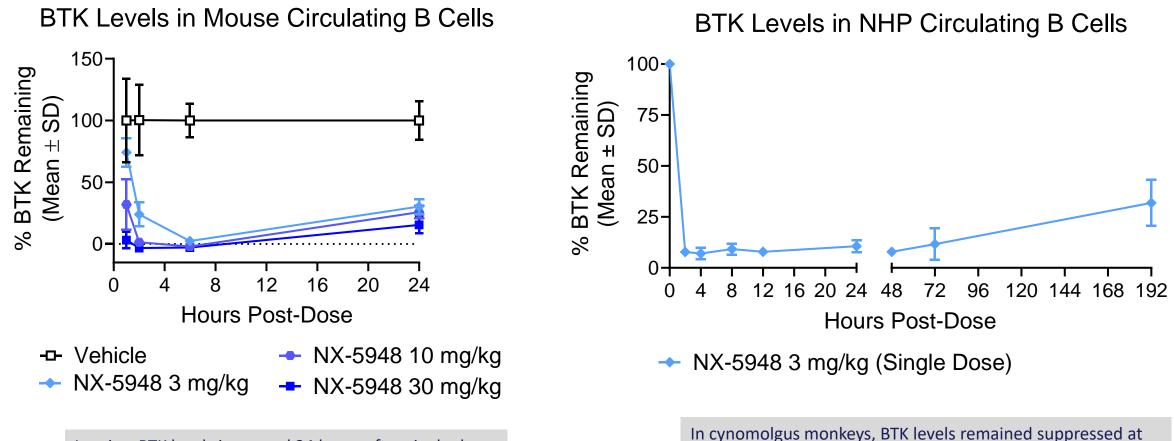
Ramos Cells (Human Burkitt Lymphoma)



10 nM NX-5948

BTK Degrader NX-5948 for the Treatment of B cell Malignancies Optimized for Cellular Potency and Oral Bioavailability

> A Single Oral Dose of NX-5948 Promotes Rapid and Complete BTK Degradation in Mouse and NHP B cells

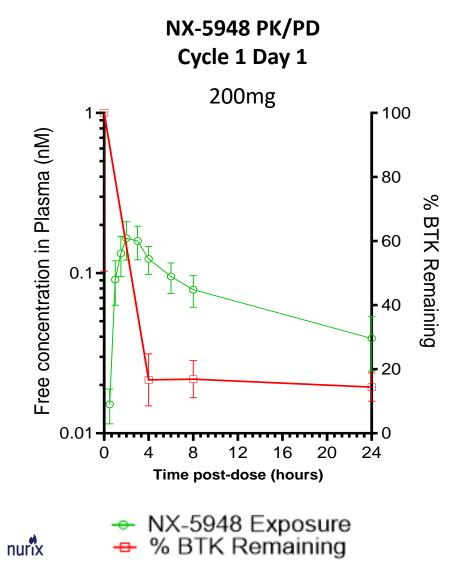


In mice, BTK levels increased 24 hours after single dose

nurix

48 hours and returned to 32% of baseline after 8 days

Clinically Active Doses of NX-5948 Show Lower Unbound Drug Exposure Than Covalent and Noncovalent BTK Inhibitors



NX-5948 requires lower exposure than BTK inhibitors for clinical responses

	Ibrutinib (560mg QD) ¹	Zanubrutinib (160mg BID) ¹	Pirtobrutinib (200mg QD) ¹	NX-5948 (200mg QD)	
Cmax _{free} (nM)	8.0	40	540	0.09	
Cmin _{free} (nM)	0.2	3.5	250	0.03	
¹ clinically approved doses					

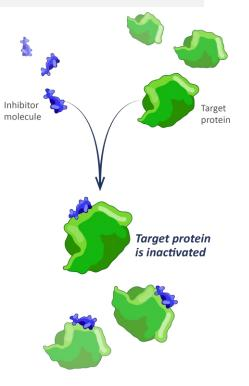
Degraders Are PK Advantaged Due to Their Catalytic Mechanism of Action

ONE inhibitor molecule inhibits **ONE** target protein

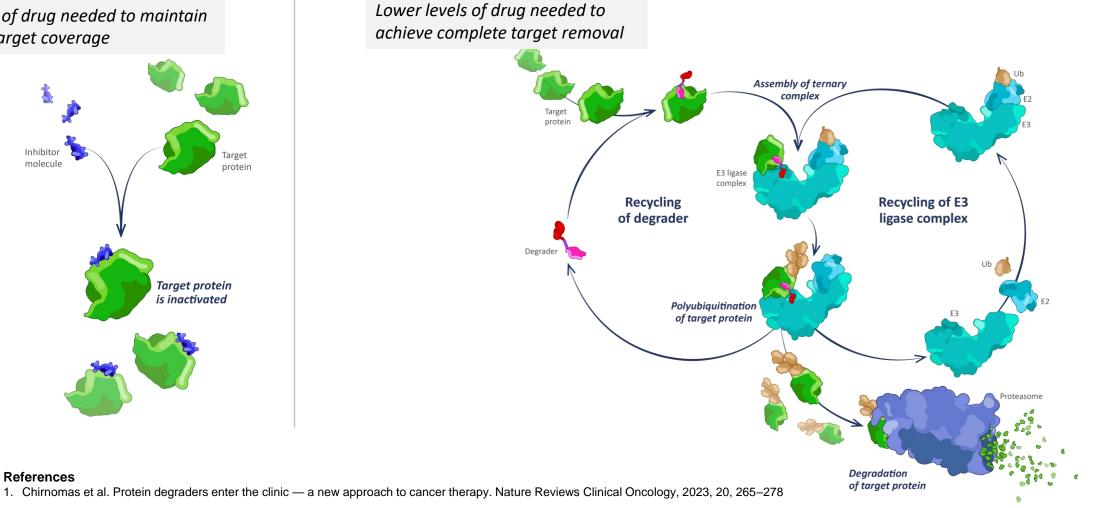
High levels of drug needed to maintain complete target coverage

References

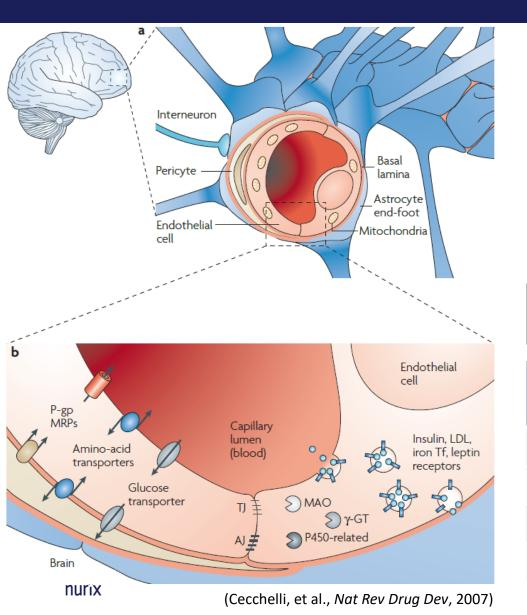
nurïx



ONE degrader molecule promotes degradation of **MULTIPLE** target proteins



Designing Compounds With Optimal CNS Exposure: For *small molecule* drugs, established metrics can aid in CNS-penetrant designs



- The Blood Brain Barrier (BBB) is a selective barrier that protects the brain from harmful compounds and precisely regulates its microenvironment
- The CNS multiparameter optimization score (MPO score) defines chemical properties that are optimal for CNS therapeutic agents
- Metrics for CNS penetration are more restrictive than the Ruleof-Five for oral bioavailability
- Determining the parameters and characteristics that predict CNS exposure of degraders are of high interest

Property	BBB Penetration CNS MPO*	Oral Bioavailability Small Molecule Rule-of-5
MW	≤ 360	≤ 500
HBD	as low as possible (ideally 0)	≤ 5
ClogP	≤ 3	≤ 5
TPSA	40 to 90	≤ 140

*CNS MPO criteria for highest score of 1 (Wager, et al., ACS Chem Neuro, 2016)


Established Metrics for Predicting CNS Penetration Suggest NX-5948 Unlikely To Achieve CNS Exposure

NX-5948

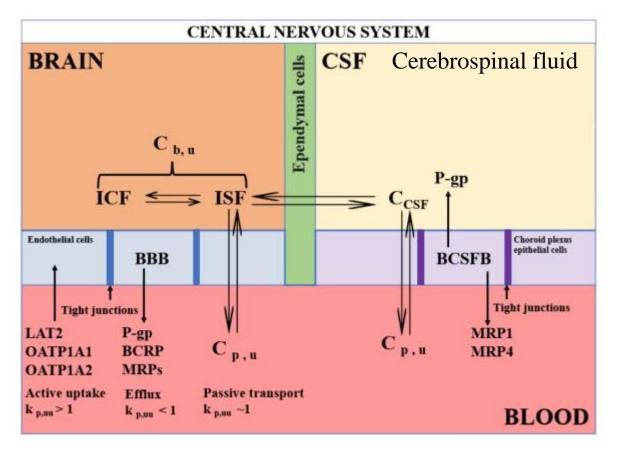
77% of marketed CNS drugs have an MPO score \geq 4.0

Property	More Desirable	Less Desirable	NX-5948 Property value	NX-5948 MPO score*
ClogP	≤ 3	> 5	3.6	0.7
ClogD	≤ 2	> 4	0.9	1.0
MW	≤ 360	> 500	807	0
TPSA	40 to 90	≤ 20, > 120	202	0
HBD	≤1	> 4	5	0
рКа	≤ 8	> 10	9.1 (measured)	0.45
			Total MPO score =	2.2

*Each property assigned a score from 0.0 to 1.0 and summed. 77% of marketed CNS drugs had an MPO score \geq 4.0 (Wager, et al., *ACS Chem Neuro*, 2016)



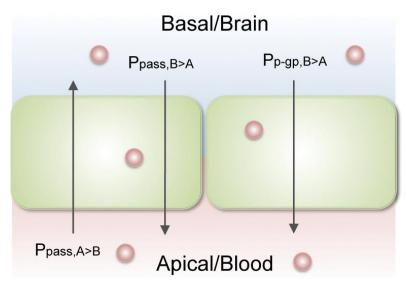
CNS Penetration Involves Both the BBB as Well as the Blood Cerebrospinal Fluid Barrier (BCSFB)



Adapted from Agarwal, P., et. al., J. Controlled Release. 372, 661–673.

- Drugs can cross the BBB by diffusion or active transport
- The BBB and BCSFB barriers have different transporters expressed and as such direct access can be more (or less) restrictive for one barrier over the other
- The free drug-concentration in brain drives efficacy and at steady-state is equal on both sides of a membrane
- Unbound brain-to-plasma ratio: Kp,uu = [brain]_u/[plasma]_u

MDCK-MDR1 Permeability Assay Indicates NX-5948 Has Moderate Passive Permeability but Has Potential To Be a Substrate for Major Efflux Transporters



ACS Chem. Neurosci. 2013, 4, 2, 361–367

Permeability Results in MDCK-MDR1 Cell Line

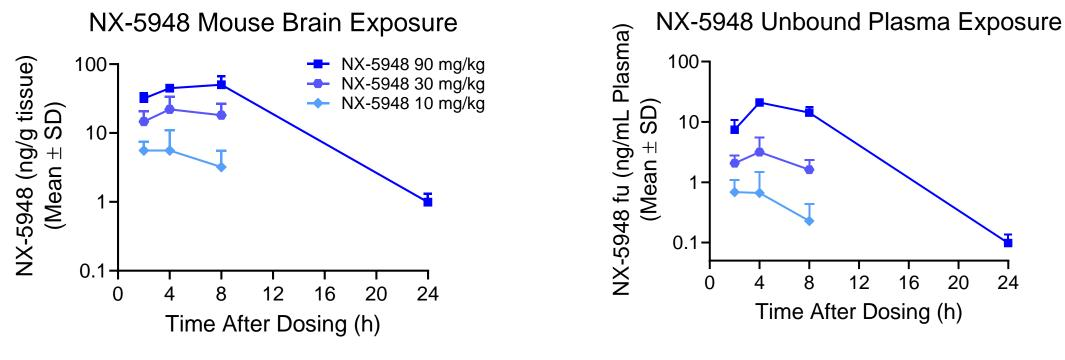
Compound (3 μM) ¹	P_{app}, A-B (10⁻ ⁶ cm/s)	P _{app} , B-A (10⁻ ⁶ cm/s)	Efflux Ratio (B-A/A-B)	A-B Permeability Ranking ²
NX-5948	0.47	19	40	Low
NX-5948 + 100 μ M Verapamil	3.8	5.5	1.4	Medium
Controls:				
Metoprolol	31	31	1	High
Imatinib	1.8	47	27	Medium

¹NX-5948 aqueous solubility in PBS at pH 7.4 = 9.7 μ M; conditions with NX-5948 include 3% BSA. ²Permeability ranking P_{ann}(10⁻⁶ cm/s): Low < 1, high > 10

- Based on an analysis of drugs with CNS and non-CNS indications, compounds with passive permeability >1.5 10⁻⁶ cm/s and efflux ratio <2.5 were most likely to be CNS penetrant³
- NX-5948 has an efflux ratio of 40 in MDCK-MDR1 cells indicating the compound is a potential substrate for major active transporters like P-gp
- Reliable permeability measurements are typically a challenge for degraders compared to small molecules. NX-5948, however, was well behaved with solubility exceeding the test concentration and acceptable recoveries for each condition

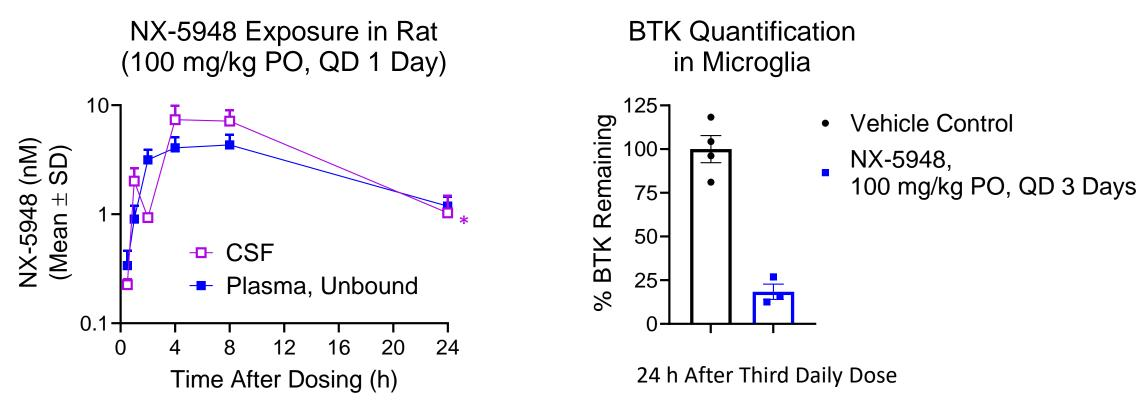
11

Preclinically, a Single Oral Dose of NX-5948 in Mice Results in Dose-Dependent Brain Exposure



Mouse plasma protein binding = 99.6%

A More Detailed Rat Study Shows Oral Dosing of NX-5948 Gives Similar CSF and Unbound Plasma Exposures Resulting in BTK Degradation in Microglia



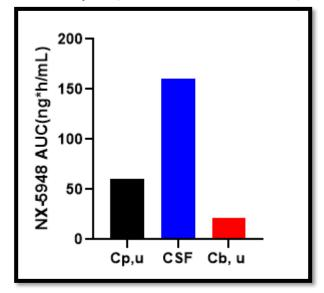
Rat plasma protein binding = 98.4%

*One of three CSF samples collected at 24 h was excluded as an outlier based on criteria defined by Motulsky et al., Detecting outliers when fitting data with nonlinear regression – a new method based on robust nonlinear regression and the false discovery rate. BMC Bioinformatics 7, 123 (2006).

Daily Oral Dosing of NX-5948 in Rat Study Demonstrates That NX-5948 Achieves Free Drug Levels in the Brain Consistent With Expectations for CNS-Penetrant Drugs

NX-5948 Unbound Exposures in Rat

on Day 7 (Plasma, CSF, Brain)



NX-5948 Exposure in Rat (Day 7, 100 mg/kg, QD dosing)

PK Parameters	Plasma	Brain	CSF
C _{min} (ng/mL)	153	98	2.21
AUC _{0-24 Total} (ng*h/mL)	11,153	3,228	160
AUC _{0-24 Unbound} (ng*h/mL)	60	21	160
K _{p,uu} (C _{b,u} or CSF/C _{p,u})	-	0.35	2.7

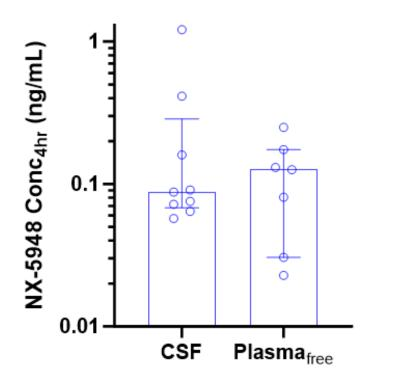
Oral bioavailability in this study, F = 17%

- CSF levels are 2.7-fold higher than unbound plasma levels on day 7
- Compounds with brain Kp,uu > 0.30 are considered brain penetrant^{*}

Detectable Levels of NX-5948 in CSF of Patients With CNS Involvement

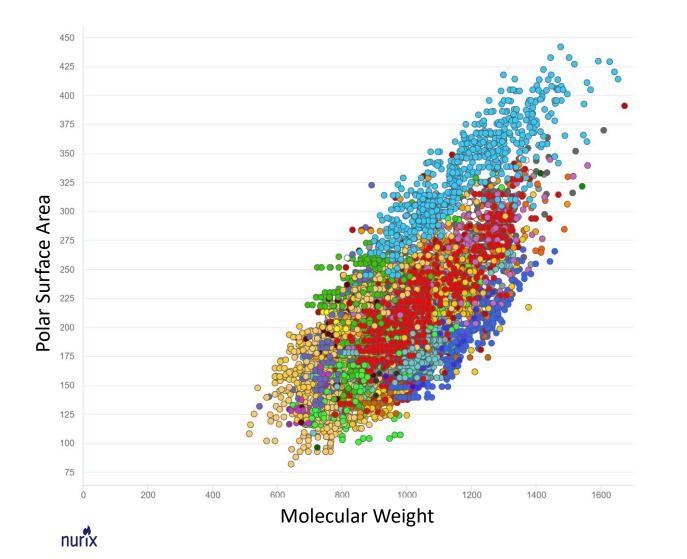
- 9 patients with available PK data had detectable levels of NX-5948 in CSF
- CSF exposure correlates with free plasma exposure
- CSF exposure is above the C_{min} free value = 0.024 ng/mL (0.03 nM) in plasma observed for BTK clinical PD
- Clinical activity observed in both primary central nervous system lymphoma (PCNSL) and chronic lymphocytic leukemia (CLL) with CNS involvement, despite multiple prior lines of treatment including BTKi^{1,2}

¹Hansen GM. Oral presentation at AACR Annual Meeting 2024, San Diego, CA. April 9, 2024 ²Linto K. Oral presentation at EHA Hybrid Congress, Madrid, Spain. June 16, 2024



LLOQ: 0.01ng/mL (CSF); 0.1ng/mL (total plasma) Note: 9 patients with CSF PK measured and 7 (of 9) have plasma PK values measured

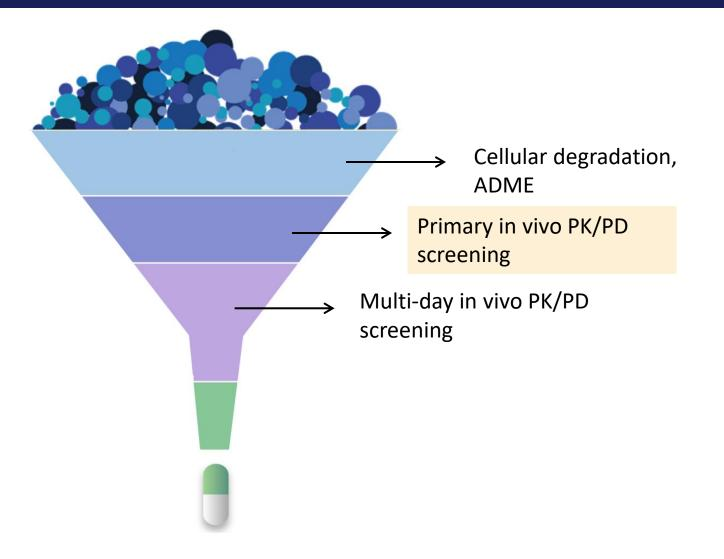
Can We Identify Additional CNS-Penetrant Degraders? >12,000 Nurix degraders synthesized between 2022-2023 plotted by MW vs PSA



- Compounds represent 34 programs, colored by target
- Broad property space anchored by profile of target binder
- Represents a larger property range vs. public database

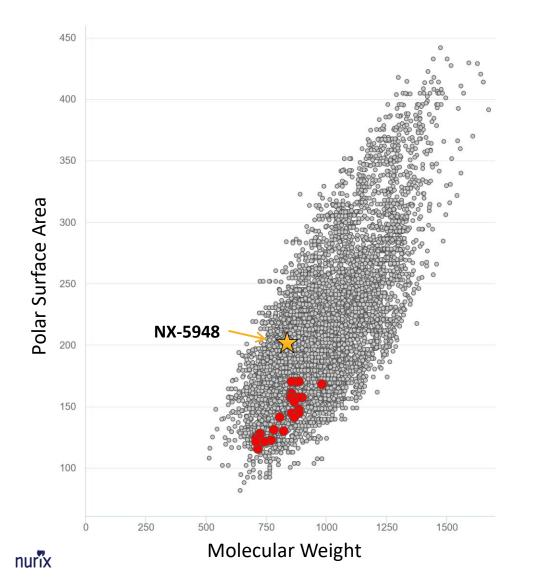
16

Empirical Testing Funnel for Identifying Degraders With CNS Exposure



- When there is no rule-book for designing compounds to achieve specific properties you are forced to take an empirical approach
- We performed in vivo screening early in our testing funnel across several programs to monitor for compounds displaying brain or CSF exposure
- All programs that have entered in vivo screening have identified degraders showing CNS exposure

Degraders With CNS Exposure Are Much More Prevalent Than Expected



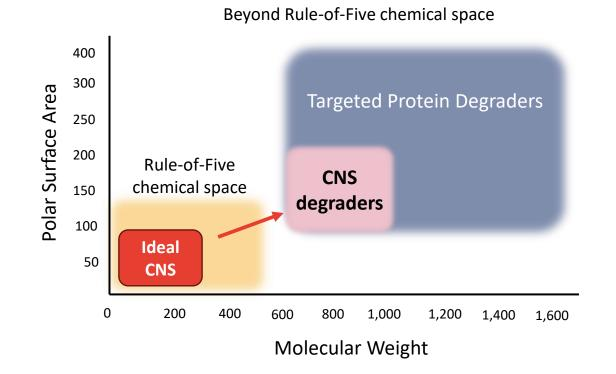
CNS exposure

No CNS exposure, or not selected for PK/PD screening

> >50% of Degraders emerging from dedicated in vivo testing funnel show CNS exposure

18

Empirical Screening for CNS-Penetrant Degraders Is a Viable Discovery Strategy



- Molecular weight range limitation of small molecule design space for CNS is not relevant for degraders
- MW and 2D descriptors, such as polar surface area (PSA), are insufficient to predict CNS penetration
- The chemical space for CNS penetrant degraders is emerging, still needs to be defined

Hydrogen Bond Donor (HBD) Count Is the Most Restrictive Parameter for bRo5 Degrader Design

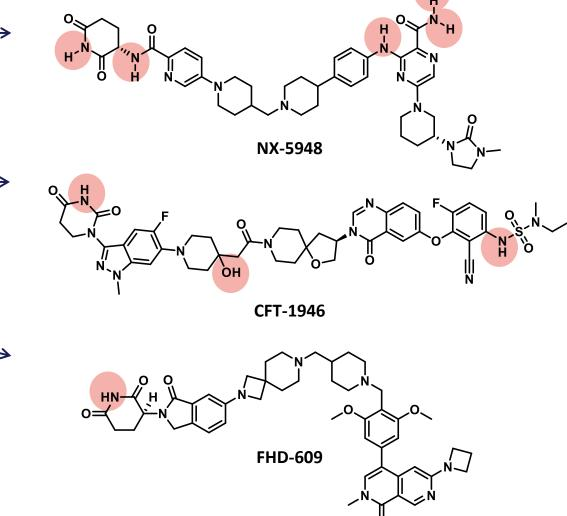
Property	BBB Penetration CNS MPO*	Oral Bioavailability Small molecule Rule-of-5	Oral Bioavailability PROTAC*	
MW	≤ 360	500	950	
HBD	as low as possible (ideally 0)	5	\leq 4 (\leq 2 unsatisfied)	
ClogP	≤ 3	5	7	
TPSA	40 to 90	140	200	

*Keith R. Hornberger and Erika M.V. Araujo, J. Med. Chem. 2023, 66, 8281-8287

- Increasing evidence that to effectively achieve oral bioavailability for bRo5 compounds it is ideal to have ≤ 4 HBDs
- Most of the surveyed compounds with 3 to 4 HBDs contained 1 or 2 internally satisfied HBDs, so the cut-off value is more specifically ≤ 2 unsatisfied HBDs*

Clinical Orally Bioavailable Bi-functional Degraders Have up to Five HBDs

Company ID	Company Protein Target(s)		HBDs
NX-5948	Nurix	ВТК	5 -
NX-2127	Nurix	ВТК	4
KT-413	Kymera	IRAK4, Ikaros, Aiolos	4
BMS-986365	BMS	Androgen receptor	3
CFT-1946	C4 Therapeutics	BRAF V600E	3_
ARV-110	Arvinas	Androgen receptor	2
ARV-471	Arvinas	Estrogen receptor	2
ARV-766	Arvinas	Androgen receptor	2
FHD-609	Foghorn	BRD9	1 -

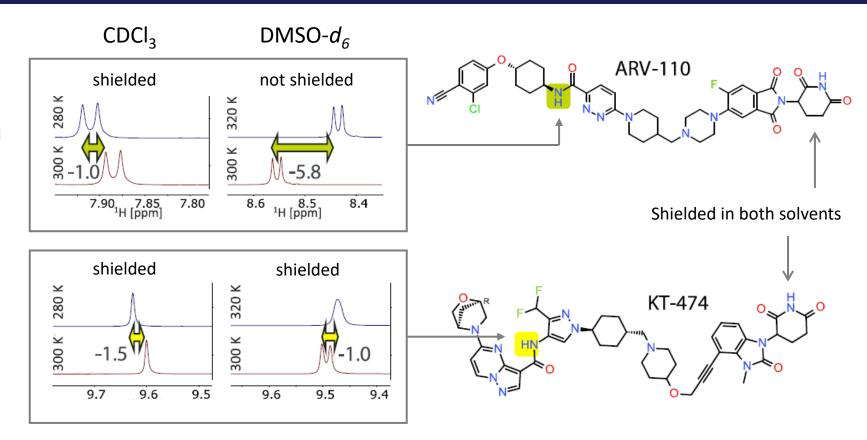


 NX-5948 appears to be an outlier amongst clinical compounds, with 5 HBDs

¹H NMR Experiments To Determine Exposed HBDs for Bi-functional Degraders

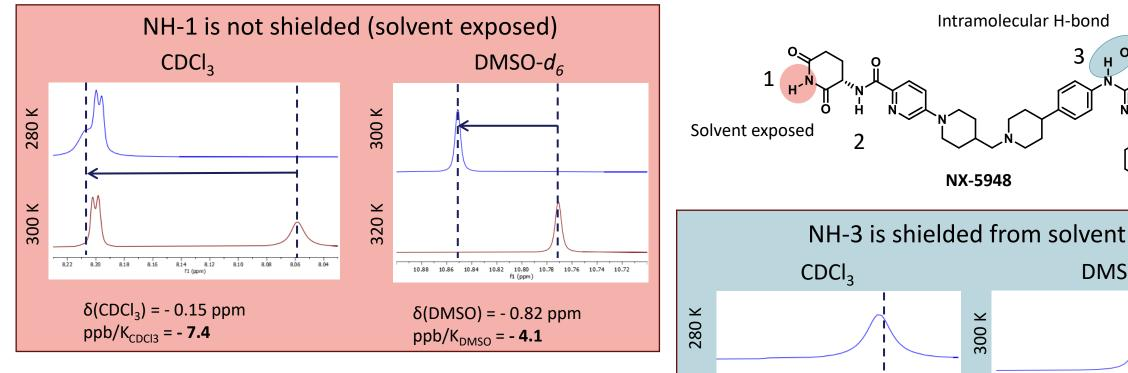
- Temperature-dependent ¹H-NMR shifts of HBDs correlate with amount of solvent shielding
- Shielding of HBD is indicated if shift ratio: parts-per-billion (ppb) / temperature in Kelvin ≥ -3.0 (CDCl₃) or ≥ -3.5 (DMSO)
- Chloroform has a low dielectric constant mimicking a lipid bilayer

nurix

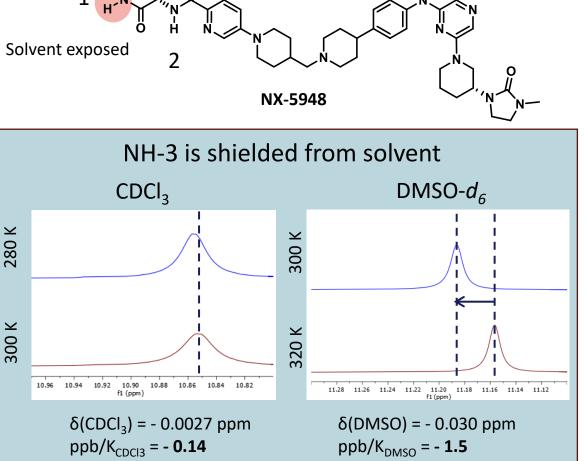


- Markus Schade and co-authors (AstraZeneca) studied 4 clinical PROTACs and other pre-clinical compounds using NMR to distinguish shielded from un-shielded HBDs
- Their results defined an upper limit of eHBD ≤ 2 for oral F% in non-polar environments

Temperature and Solvent-dependent ¹H-NMR Shift Experiments Indicate NX-5948 Has Solvent Exposed and Shielded HBDs

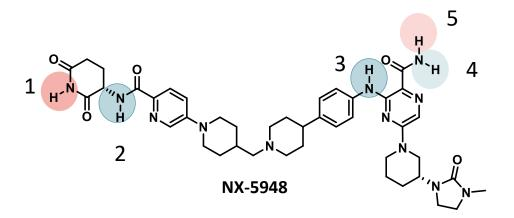


- Large NMR shifts for NH-1 in both solvents indicate it is solvent exposed
- Small NMR shifts for NH-3 in both solvents indicate it is not solvent exposed and engaged in an intramolecular H-bond



nurix

Overall ¹H-NMR Shift Experiments Demonstrate NX-5948 Contains Only Two Exposed Hydrogen Bond Donors

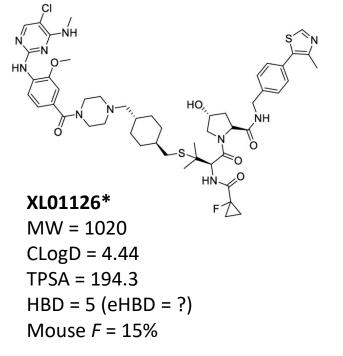


NH #	Non-polar	polar	Overall
1	Non-shielded	Non-shielded	Exposed
2	shielded	~shielded	Not exposed
3	shielded	shielded	Not exposed
4	shielded	~Non-shielded	Less exposed
5	~Non-shielded	Non-shielded	Exposed

- NH atoms #1 and #5 are non-shielded in both solvents and indicates both HBDs are exposed
- Two exposed HBDs for NX-5948 is in-line with degrader oral bioavailability metric and acceptable for CNS penetration

Degraders Targeting CNS Indications in Clinical and Preclinical Development

Molecule	Protein Target	E3 Ligase	Route of Admin.	Disease / Indication	Phase
NX-5948	ВТК	CRBN PO		Primary CNS lymphoma	Phase 1
CFT-8919	EGFR-L858R	CRBN	РО	CNS metastasized tumors	Phase 1
ARV-102	LRRK2	CRBN	BN PO Progressive supranuclear palsy and Parkinson's		Phase 1
XL01126	LRRK2	VHL	РО	Parkinson's disease	Preclinical
ORI-113	mHTT	Unknown/undisclosed		Huntington's disease	Preclinical
PRX302	Tau	SPiDEM [™] technology		Alzheimer's disease	Preclinical
PRX303	lpha-Synuclein	SPiDEM [™] technology		Parkinson's disease	Preclinical
APN tau degrader	Tau	Unknown/undisclosed		Tauopathies	Preclinical
APN α -Syn degrader	lpha-Synuclein	Unknown/undisclosed		Synucleinopathies	Preclinical
Amphista degrader	Multiple CNS targets	Non- CRBN, Non-VHL	IV and PO	Multiple CNS indications	Preclinical



*Liu, X., et. Al., J. Am. Chem. Soc. 2022, 144, 37, 16930-16952.

Adapted from Agarwal, P., et. al., J. Controlled Release. 372, 661–673.

- A growing number of degraders are being developed to treat CNS diseases
- XL01126, first reported VHL-based degrader that is orally bioavailable with CNS exposure*

In Summary

- A new class of CNS drugs with beyond-Rule-of-Five chemical properties is rapidly emerging
- We are still learning the "rules" to predict CNS penetration of degraders
- ADME (absorption, distribution, metabolism, and excretion) properties of degraders may limit overall exposures; however, because of their catalytic MOA, very low concentrations are needed to drive pharmacology
- NX-5948 is a CNS-penetrant, orally bioavailable, BTK degrader in Phase 1 trials for the treatment of B cell diseases with potential to treat patients with CNS involvement



